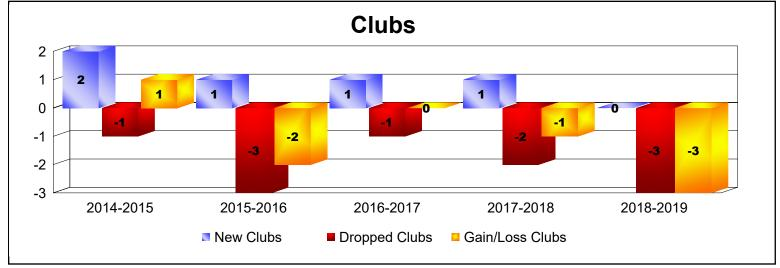
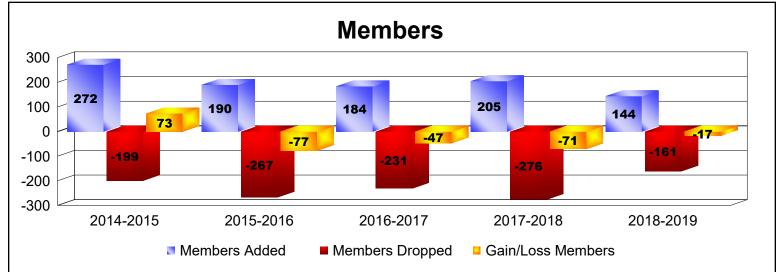
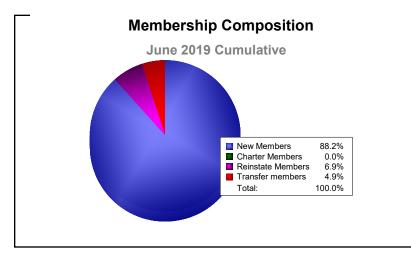
District 4 C2

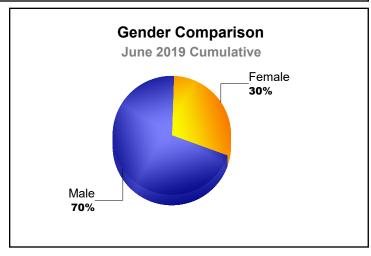
As of June 2019 Cumulative

Year	New Clubs	Dropped Clubs	Gain/ Loss Clubs	New Members	Charter Members	Reinstate Members	Transfer Members	Total Member Added	Total Members Dropped	Gain/ Loss Members
2014-2015	2	-1	1	192	50	16	14	272	-199	73
2015-2016	1	-3	-2	133	23	16	18	190	-267	-77
2016-2017	1	-1	0	122	39	15	8	184	-231	-47
2017-2018	1	-2	-1	152	31	15	7	205	-276	-71
2018-2019	0	-3	-3	127	0	10	7	144	-161	-17
Average	1	-2	-1	145	29	14	11	199	-227	-28









MBR0065 Page 1 of 1 10/23/2019 1:29:16PM